Recent Developments in Turkish Economy

ISBANK Economic Research Division May 2024

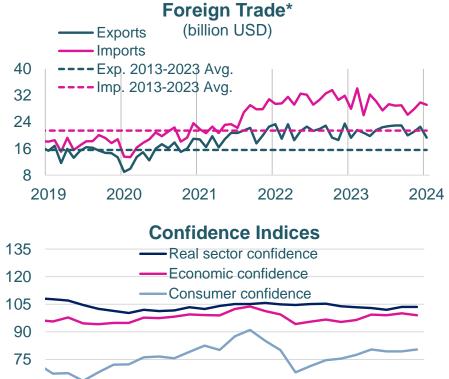
Economic Growth

| | ۰ | |
|---|---|---|
| 6 | Ľ | |
| C | r | 5 |
| ~ | 4 | |
| | | |





Economic Activity Manufacturing PMI (index, right axis) — Industrial Production (CAdj., yoy % change) 11.5 49.3 -20 -40



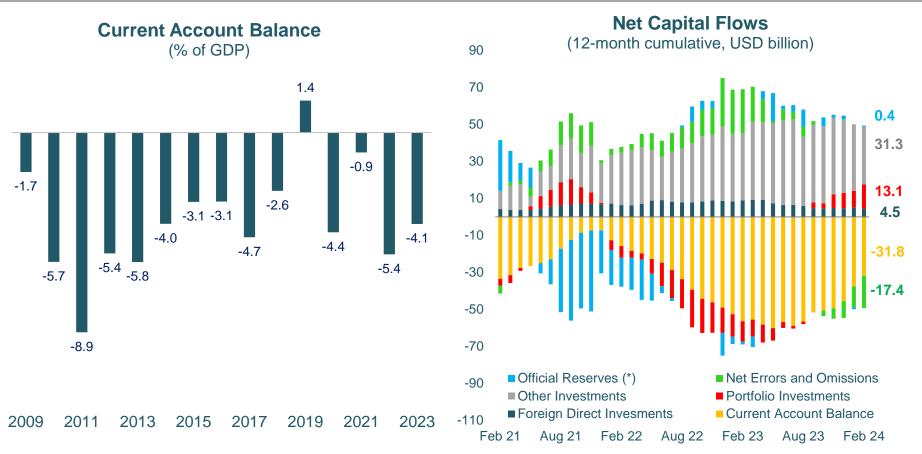
Apr 22 Aug 22 Dec 22 Apr 23 Aug 23 Dec 23 Apr 24

(*) Latest figure as of April 2024 preliminary data

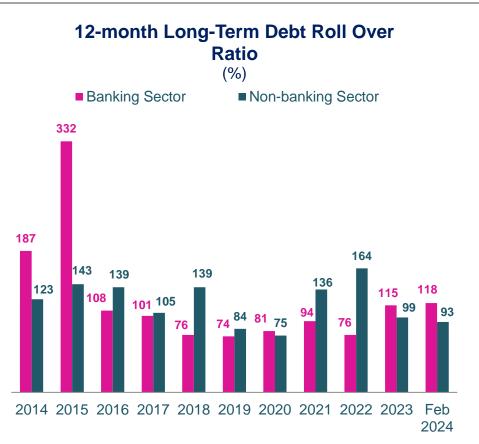
Fiscal Policy

Budget Balance Budget Expenditures and (% GDP) **Tax Revenues** (3-month ma, annual % change) 230 -1.0 Non-interest Expenditures -1.3 -1.1 -1.0 -1.1 -1.5 Tax Revenues -2.9 -3.5 -2.8 -3.4 Maastricht criterion: -3% 180 -5.2 -5.2 2009 2015 2023 2011 2013 2017 2019 2021 130 General Government Debt Stock 80 (% GDP) Maastricht criterion: 60% 43.2 30 30.5 37.8 27.2 -20 Mar 21 Mar 22 Mar 23 Mar 24 2007 2009 2011 2013 2015 2017 2019 2021 2023

Source: Turkstat, Ministry of Treasury and Finance

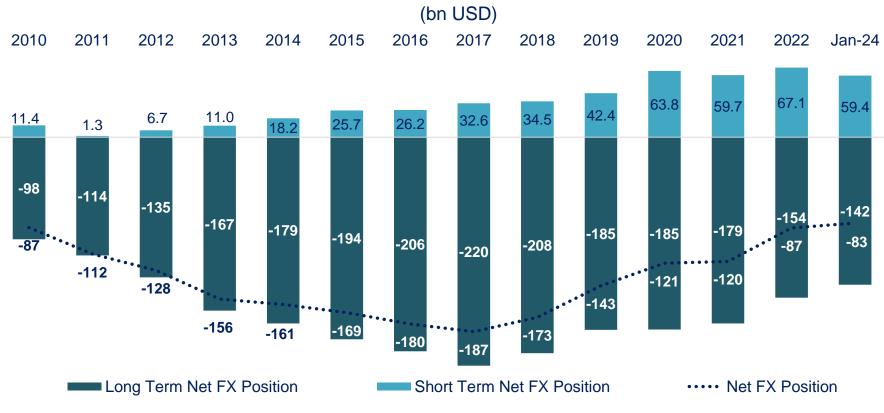


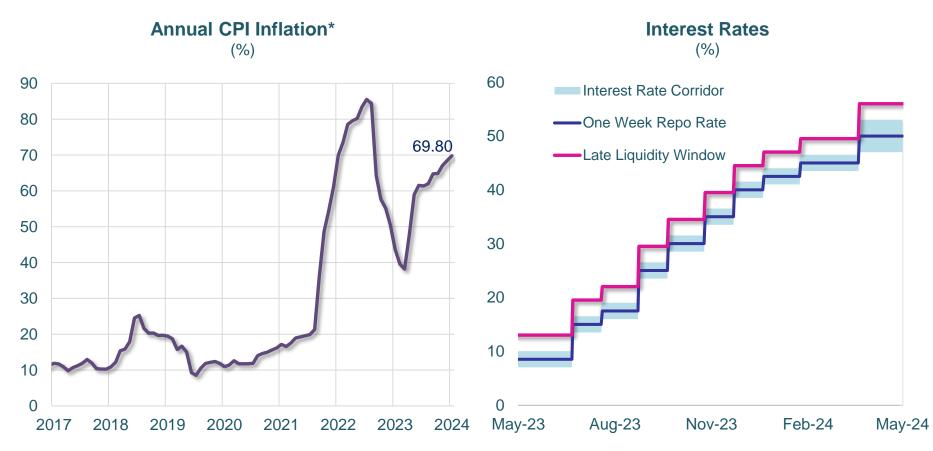
| February 2024 (*) | | | |
|--------------------------------|----------|-----------|--|
| | (bn USD) | Share (%) | |
| Central Bank | 46.0 | 20.2 | |
| General Government | 6.3 | 2.8 | |
| Banks | 101.7 | 44.7 | |
| Credits | 45.7 | 20.1 | |
| FX Deposits | 19.1 | 8.4 | |
| Bank Accounts | 20.3 | 8.9 | |
| Branches and Affiliates Abroad | 8.5 | 3.8 | |
| TRY Deposits | 16.5 | 7.3 | |
| Branches and Affiliates Abroad | 6.9 | 3.0 | |
| Other Sectors | 73.6 | 32.3 | |
| Trade Credits | 54.7 | 24.0 | |
| Other Credits | 18.9 | 8.3 | |
| Public | 0.3 | 0.1 | |
| Private | 18.6 | 8.2 | |
| Total | 227.5 | 100.0 | |

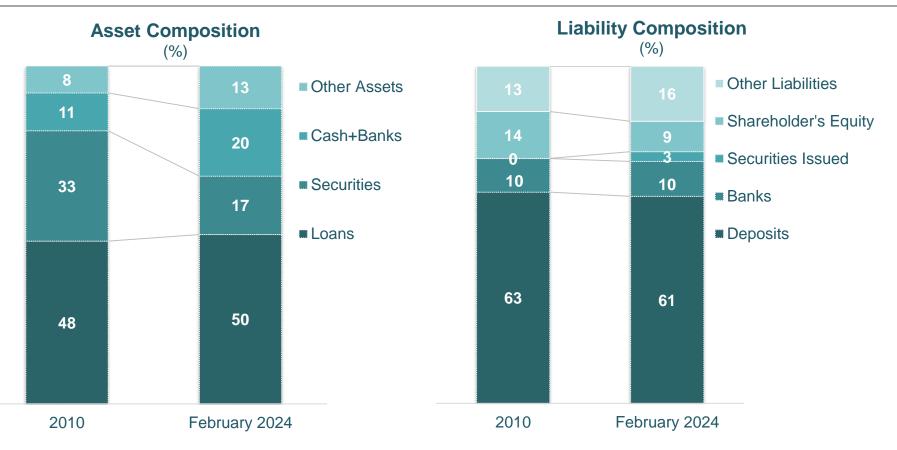


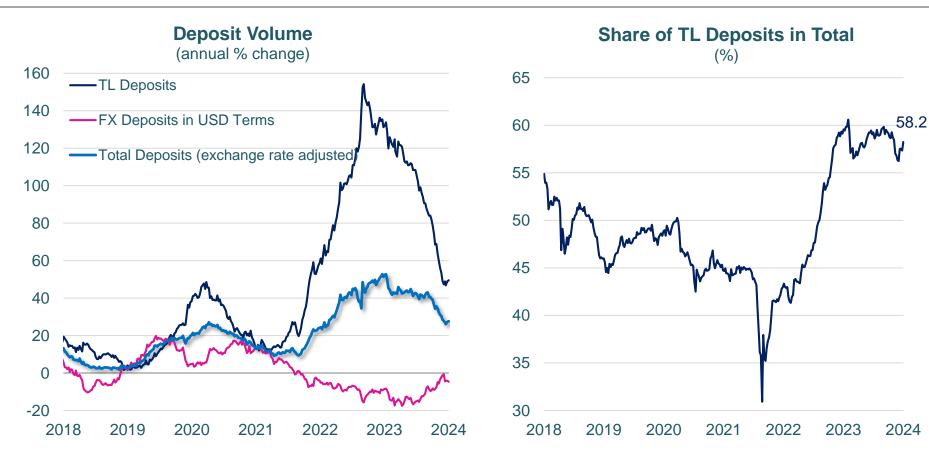
D

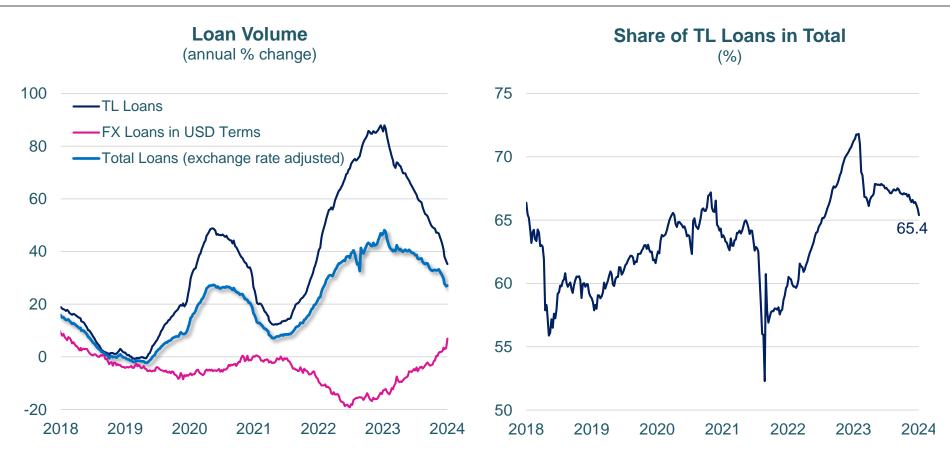
Net FX Position of the Non-Financial Sector

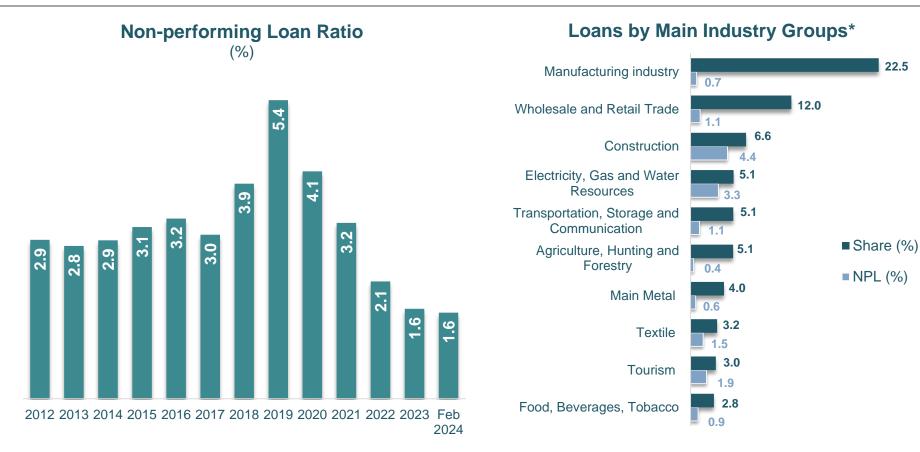


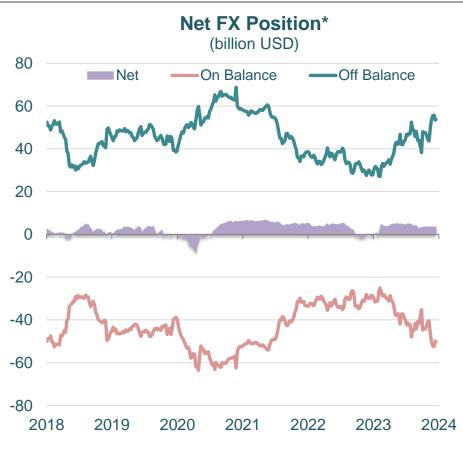














\$



Our reports are available on our website https://research.isbank.com.tr

LEGAL NOTICE

This report has been prepared by Türkiye İş Bankası A.Ş. economists and analysts by using the information from publicly available sources believed to be reliable, solely for information purposes; and they are not intended to be construed as an offer or solicitation for the purchase or sale of any financial instrument or the provision of an offer to provide investment services. The views, opinions and analyses expressed do not represent the official standing of Türkiye İş Bankası A.Ş. and are personal views and opinions of the analysts and economists who prepare the report. No representation or warranty, express or implied, is made as to the accuracy or completeness of the information contained in this report. All information contained in this report is subject to change without notice, Türkiye İş Bankası A,Ş, accepts no liability whatsoever for any direct or consequential loss arising from any use of this report or its contents.

This report is copyright-protected. Reproducing, publishing and/or distributing this report in whole or in part is therefore prohibited. All rights reserved.